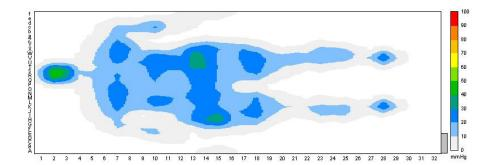
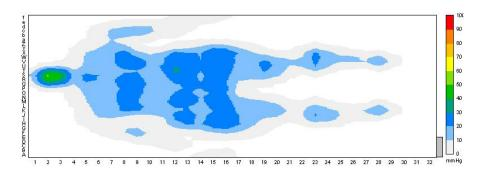
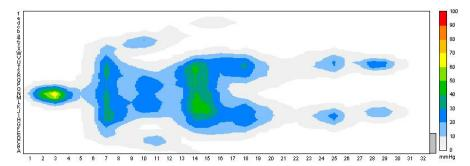


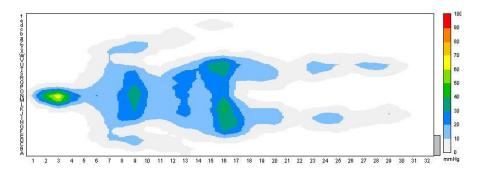
Drive Medical Pressure Map

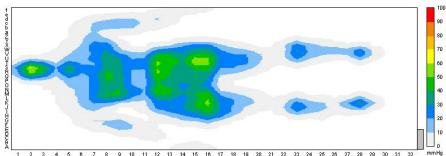
Item # 14029-DP











9 10 11 12 13 14 15 16 17 18 19 20 21 22 23 24 25 26 27 28 29 30 31 32 2